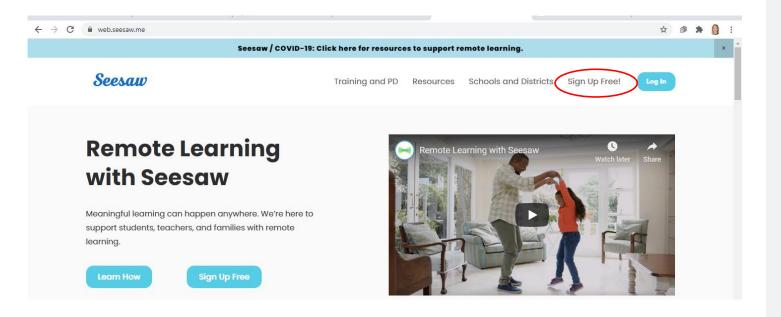
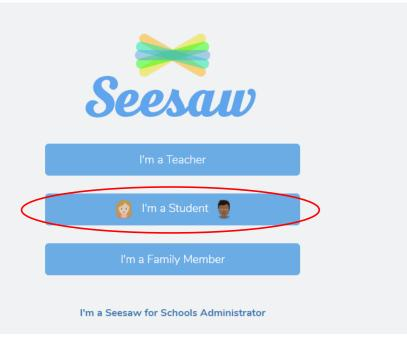


Sign up to Seesaw

You can use Seesaw on a computer, tablet or smart phone.

- 1. Either visit the **website** <u>https://web.seesaw.me/</u> or download the **Seesaw Class** app on an iOS or Android device.
- 2. Click sign up and then select '**I'm a student**'.



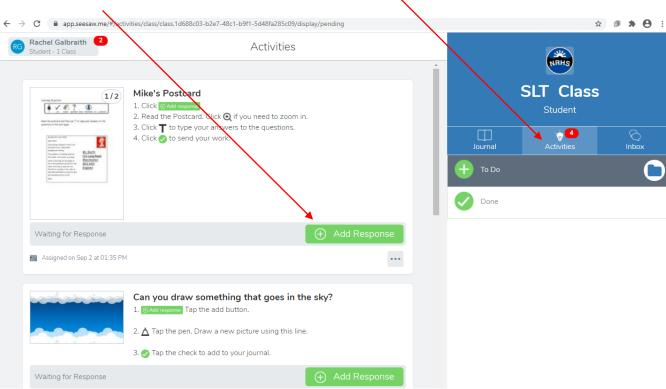


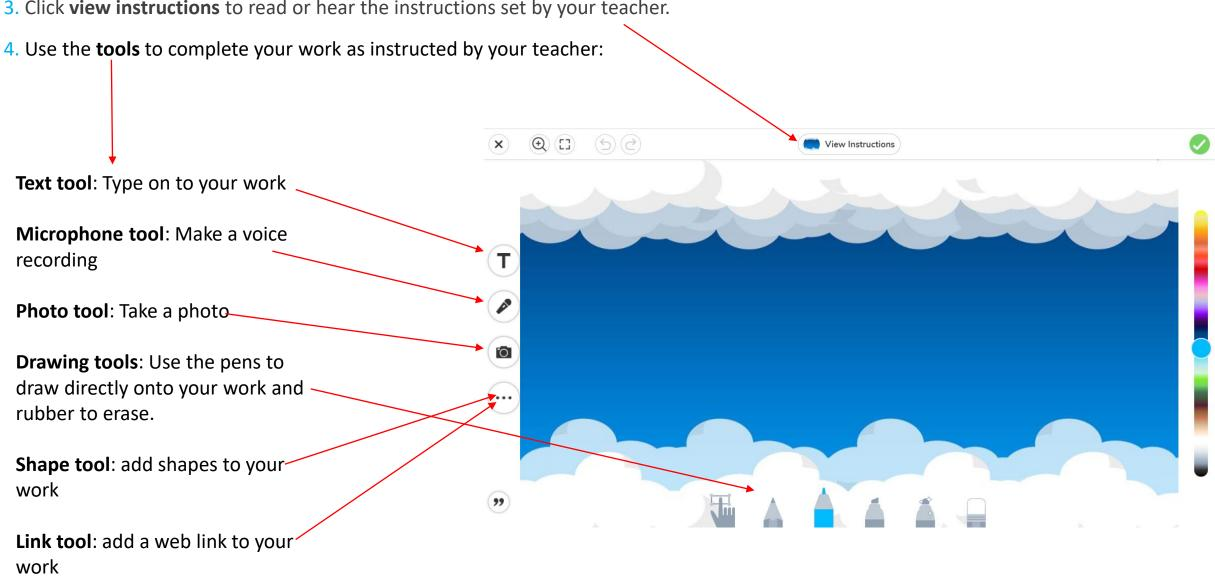
3. Type in **your Home Learning Text Code** or Scan code.

← → C			
¢		👩 Student Sign In 👳	
		G Sign In with Google Email Password	
		Forgot Password?	Student Sign In
		Seesaw for Schools Clever Sign In	
		TEXT CODE	Go
		影響 Sca	an Code

How to complete activities

- 1. Click **activities** to be able to see the work set by your teacher.
- 2. Click **Add Response** to open the work.





3. Click **view instructions** to read or hear the instructions set by your teacher.

5. When your work is complete click the green tick to send it to your teacher.

